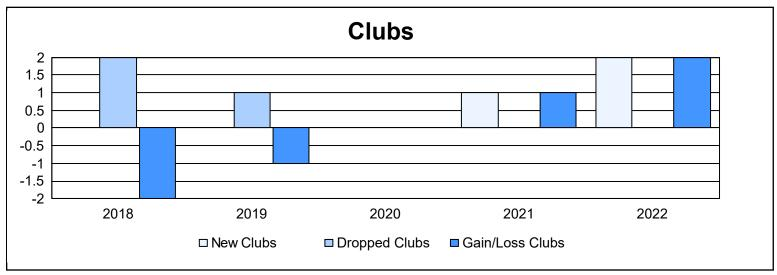
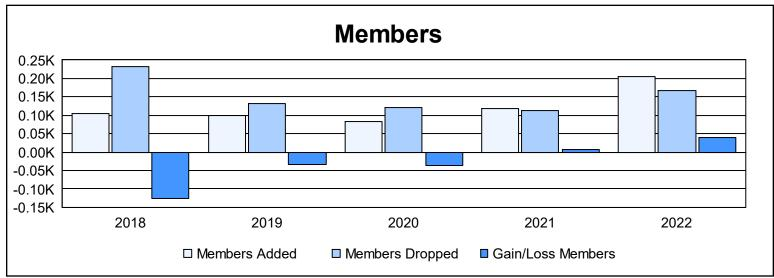
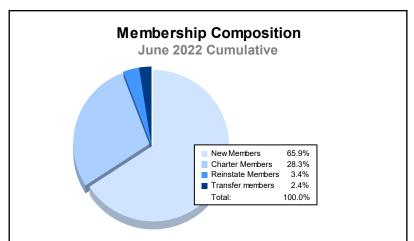
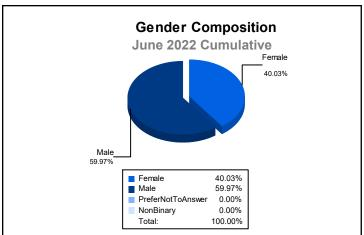
District 11 A1 As of June 2022 Cumulative

Year	New Clubs	Dropped Clubs	Gain/ Loss Clubs	New Members	Charter Members	Reinstate Members	Transfer Members	Total Member Added	Total Members Dropped	Gain/ Loss Members
2017-2018	0	2	-2	66	5	16	19	106	232	-126
2018-2019	0	1	-1	80	4	12	3	99	133	-34
2019-2020	0	0	0	53	2	26	3	84	120	-36
2020-2021	1	0	1	86	24	4	5	119	113	6
2021-2022	2	0	2	135	58	7	5	205	166	39
Average	1	1	0	84	19	13	7	123	153	-30









MBR0065 Page 2 of 2 8/10/2022 3:04:19PM